



- H550KS/H600KS/H650KS
- KV15CS
- KV25CS/KV25DS
- KV40CS/KV40DS
- KV40CSi/KV40DSi
- **KT30S**
- **KT40S**
- **CW200**

KANTO TEKKO CO., LTD



Message from the President

KANTO TEKKO was established in 1984 as a parts-supplying company for the famed international roller manufacturers. Since then, utilizing our world class technology, we have accumulated experiences and achievements, and we now supply a series of compactors as well as their main parts. We also manufacture and sell the machines uniquely developed by ourselves such as crawler washers.

To reduce environmental burdens and create a sustainable society with good compatibility between the environment and economic activity, 3Rs are very important key words: Reduce, Reuse and Recycle. As a part of environmental efforts, which are also focused on 3Rs, we have been engaged in the manufacturing of emission control devices in the past and in the remanufacturing of used equipment at present. Such high-quality remanufactured equipment is offered to many rental companies for their rental or retail purposes at lower costs.

Maintaining such good cooperative relationships with manufacturers and rental companies, we work very hard to raise work efficiency of customers' machines working at their job sites. Making the best use of know-how we have cultivated over the years, we are determined to produce products wholeheartedly to satisfy our customers.

We would like to ask for your continued support.

President Shunya Hashimoto

I Company Profile

Corporate Name: KANTO TEKKO CO., LTD.

Capital: 40 million yen
Representative Person: Shunya Hashimoto

Business Place: Head Office/Factory 852-4 Shimo Katata,

Koga-shi, Ibaraki-ken, 306-0127, Japan

Business Activities:

- Manufacture/assembly/sales of ride-on compacting equipment (road rollers, tire rollers, etc.)
- Manufacture/assembly/sales of hand guided compacting equipment
- Manufacture/sales of parts for compacting equipment (roller drums, frames, etc.)
- Manufacture/assembly/sales of crawler washer for heavy equipment (automatic water jet cleaning machine for crawler mounted machinery)
- Sales/rental of remanufactured compacting equipment

Corporate History 1984 | Established as a parts

- 1984 Established as a parts-supplying company for BOMAG Germany
- 1985 Started to supply parts and components to BOMAG Japan
- 1986 Established the compaction department, started to develop and manufacture original tire rollers and macadam rollers
- 1988 Released a tire roller and macadam roller at the same time, started OEM supply of both types of rollers for Furukawa Co., Ltd.
- 1991 Developed crawler washer (robot to wash the undercarriage of
- various heavy equipment)
- 1992 Released crawler washer "CW20"
- 1993 Increased the capital to 40 million yen
- 1995 Released torque converter tire roller "PT20W"
- 1996 Released 3 models of compacting equipment: tire roller "PW20WA", "PT20WA" and macadam roller "M1F" that conform to the first emission control regulation
 - Released emission control unit for heavy equipment "DCR-650E" (construction technology assessment system No.96302) developed in conjunction with TOKYO ROKI CO., LTD.
- 1999 Exhibited a new model of macadam roller "M1-II" in CONET '99 (construction machinery exhibition)
- 2001 Established a website
- 2003 Launched rental business
 - Started the sales of particle matter reduction device for diesel vehicle designated by 8 capital prefecture cities
- 2004 Achieved the sales of 2,000 sets of emission control unit for heavy equipment
- 2006 Released crawler washer "CW25"
- 2009 Released vibration roller "H600/H650", 4-ton combined roller "KV40C" and tandem roller "KV40D"
- 2010 Released 3-ton tire roller "KT30", 2.5-ton combined roller "KV25C" and tandem roller "KV25D"
- 2012 Registered to NETIS, released super low-noise vibration rollers "KV25CS/DS" and "KV40CS/DS"
- 2015 Released 4-ton vibration rollers "KV40CSE" and "KV40CSi/DSi"
- 2016 Became a subsidiary of CKK group by the acquisition
- 2017 Registered to NETIS, released super low-noise vibration rollers "H600KS / H650KS" and 3-ton tire roller "KT30S"
- 2018 Released super low-noise vibration roller "H550KS"
- 2019 Relocate the head office and two factories to the new combined premises
 - Released the industry's first electric hand guided roller "H600E"
- Released new crawler washer "CW200"
- 2021 Introduced "Automatic emergency brake device" on the combined vibration rollers "KV40CSE" and "KV25CS"
 - Introduced a combind type hand guided rollers (hard rubber rolled on the rear drum) on "H600KS" and "H650KS"
- 2022 Released articulated 4-ton tire roller "KT40S"
- 2023 Released 1.8-ton combined roller "KV15CS"

Director of Sales & Marketing Shunya Hashimoto named President, President Tsunenori Suzuki named Chairman (as of April 1st)





H550KS/H600KS/H650KS

► Hand Guided Rollers



Super Low-noise Construction Equipment

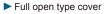
Super Low-noise Models: 93dB for H550KS and H650KS, 94dB for H600KS! Employed 25% thicker "SUPER DRUM" as a standard spec



- Cylinder roller bearings are used on the vibration axle for improved durability
- No reduction gear on the travel device contributes significantly oil leakage reduction
- Engine starts only when the forward and reverse levers are in neutral
- Emergency stop device is provided to protect operators from getting caught at backward traveling
- "Hold to Run" safety system is provided for the model H600CE and H650CE.

H600KS/H650KS







Liquid sprinkle system (opt)

H550KS



► Rearview mirror



LED side light (opt)

KV15CS

► Ride-on Vibration Roller



Super Low-noise Construction Equipment



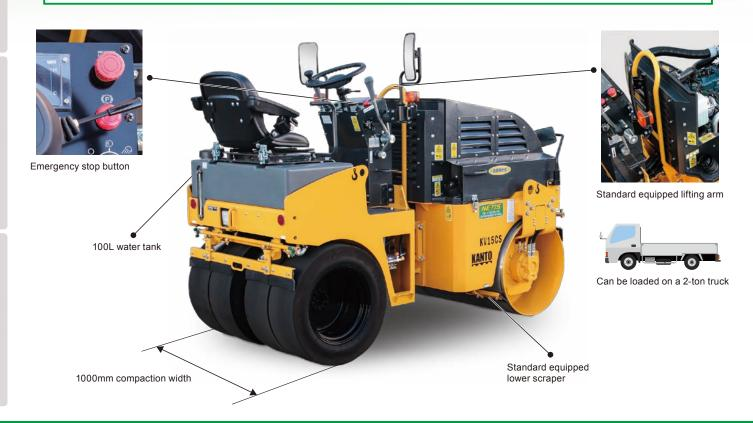
Tier 3 emission regulation compliant



Ideal for small scale paving, parking lots, pavement construction



The smallest size Combined Ride-on Vibration Roller in Japan



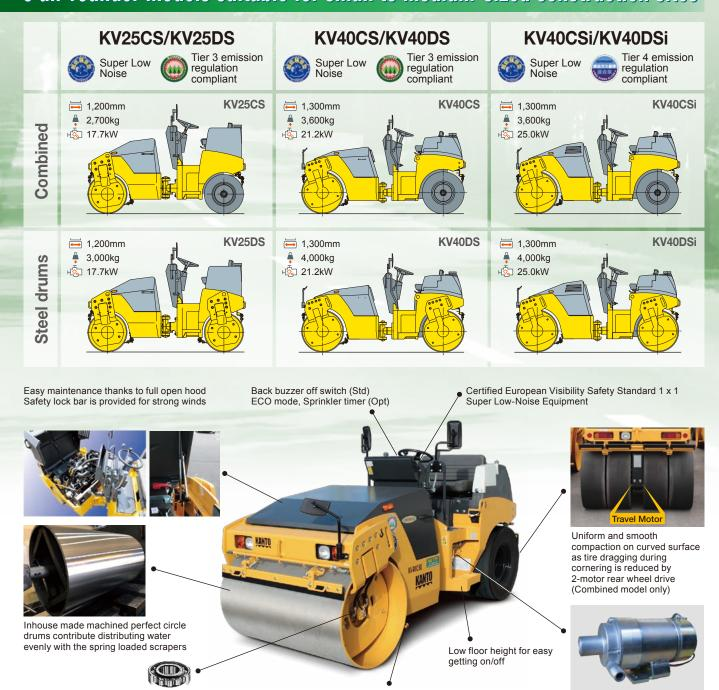
KV25CS/DS KV40CS/DS KV40CSi/DSi

► Ride-on Vibration Rollers



Super Low noise Construction Equipment

6 all-rounder models suitable for small to medium-sized construction sites



KV40CSi/DSi

Common Rail Engine with full electronic controlled DPF which reduces PM (Particulate Matter) and NOx (Nitrogen Oxide). Generating high 25kW output.

Cylinder roller bearings are used on

the vibration axle for improved durability



Spring loaded scrapers are located at

the front and rear of each drum

► Multiple LCD monitors



High durable impeller type

sprinkling pump

Exhaust gas aftertreatment system

KV25CS/DS KV40CS/DS KV40CSi/DSi

► Ride-on Vibration Rollers



Super Low noise Construction Equipment

Variety of standard equipment and options





► ECO mode switch (KV40CSi/DSi)



► Hazard switch (Std)



► 12V power socket (Std)



LED light (Std)



Back-up sensor (Opt)



► Mesh seat cover (Opt)

► Standard & Option(✓)

Potandard d Option(*)	KV25CS/DS	KV40CS/DS	KV40CSi/DSi
	KV2503/D3	RV4003/D3	KV40C3I/D3I
Hazard switch	Std	Std	Std
Sprinkler timer	Std	Std	Std
Cold climates preparation	✓ (Ass'y)	✓ (Piping)	✓ (Piping)
Back-up sensor	✓	✓	✓
LED front & rear light	Std	Std	Std
12V power socket	Std	Std	Std
Mesh seat cover	✓	✓	✓

KT30S Tire Roller



Super Low-noise Construction Equipment



Tier 3 emission regulation compliant

Ideal for urban area and small paving construction





Two-speed motor allows speed mode switching

Liquid sprinkling system with easy replenishment of fluids





Engine starts only when the forward and reverse levers are in neutral

> When the foot brake is depressed, it works with the negative brake in the hydraulic motor for further safety



High durable impeller type sprinkling pump

KT40S

► Tire Roller

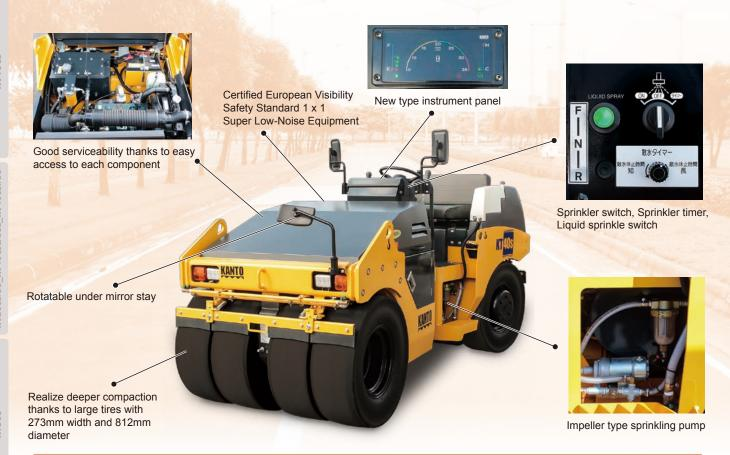


Super Low-noise Construction Equipment




Tier 3 emission regulation compliant

One and only 4 ton class tire roller in the industry



No drive feel difference from 4 ton vibration rollers

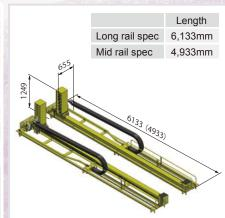


CW200 - Crawler Washer



Automatic washing machine contributes to safety and health management Significant reduction in cleaning time and cost Improved durability and maintainability Middle length rail spec is available for compact yard





- I Cleaning work is completed in around 30 minutes
- I 7 nozzles on each side spray water
- I You can save up to 80% of cost by applying it to 100 units of 20 ton class excavators
- I Easy installation without anchor





* (L) is available only for Long rail spec.

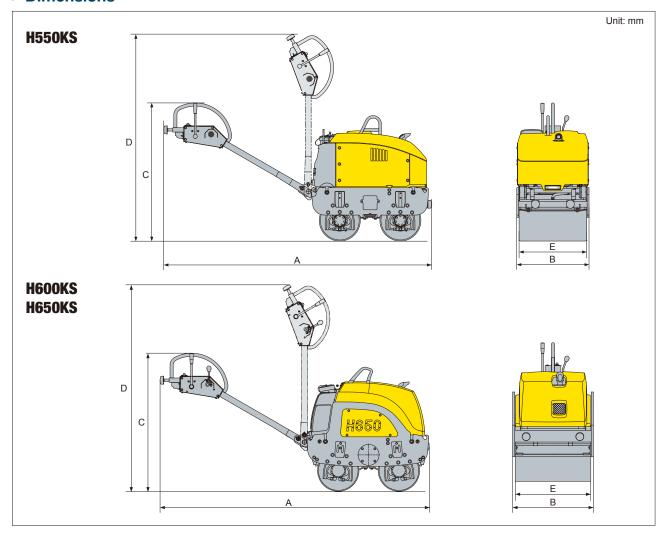
Specifications

DRIVE SYSTEM		ELECTRICAL DRIVE	
APPLICABLE MACHINE		Crawlers machines (either rubber or iron) including hydraulic excavator/bulldozer/crawler carrier, underbody of wheel loader/dump truck	
OUTER DIAMETER RAIL LENGTH		6,133mm (long)/4,933mm (mid)	
	NOZZLE DISTANCE	3,380mm (minimum)	
NOZZLE RUNNING	S MODE	2,530mm	
DISTANCE	M MODE	3,810mm	
	L MODE	5,010mm (long rail spec only)	
NOZZLE RUNNING TIME		5'44"/40Hz (long rail) 4'22"/40Hz (mid rail)	

DRIVE SYSTEM		ELECTRICAL DRIVE	
NOZZLE LIFTING STROKE		90mm	
WASHING DISCHARGE RATE		500L/min	
PUMP	POWER REQUIREMENT	11kw	
TOTAL POWER REQUIREMENT		75A, 200V (3phase)	
DRIVE SYSTEM FOR NOZZLE		Electric motor	
RUNNING	RUNNING DISTANCE	Short (S)/Middle(M)/Long (L)*	
PATTERN NUMBER OF TIMES OF RUNNING		1/2/3/5/Continuous (50times)	
CONTROL PROGRAM		Sequence	
RUNNING CONTROL		Sequence	
WASHING WATER DISCHARGE CONTROL		Electric valve	

H550KS/H600KS/H650KS - Hand Guided Rollers

▶ Dimensions



▶ Specifications

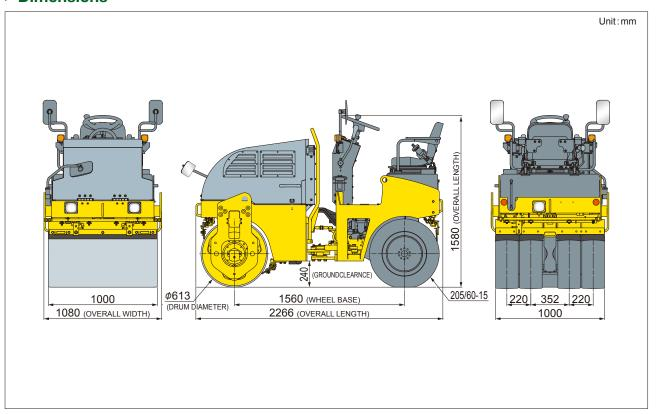
Model		H550KS		
CHASSIS MAR		50-*** 60-*** 66-***		
WEIGHT				
SHIPPING WEIGHT	kg	548	605	635
DIMENSIONS				
OVERALL LENGTH	A mm	2,297	2,308	2,308
OVERALL WIDTH	B mm	620	634	694
OVERALL HEIGHT	C mm	1,185 1,182 1,182		
OVERALL HEIGHT	D mm	1,772 1,769 1,769		
COMPACTION WIDTH	E mm	580	588	648
ENGINE				
MANUFACTURER		KUBOTA		
TYPE		E75-E3-NB3		
COOLING		WATER		
RATED OUTPUT	kW/rpm	3.7/2,200 3.7/2,200 3.7/2,200		

Model		H550KS	H600KS	H650KS
VIBRATION				
CENTRIFUGAL FORCE	kN	9.8	9.8	10.8
FREQUENCY	Hz	60	55	55
STATIC LINEAR LOAD	F	39.2(4.0)	40.2(4.1)	39.2(4.0)
N/cm (kg/cm)	R	58.8(6.0)	66.7(6.8)	61.8(6.3)
DYNAMIC LINEAR LOAD	F	123.6(12.6)	122.2(12.5)	122.2(12.5)
N/cm (kg/cm)	R	143.4(14.6)	148.1(15.1)	144.8(14.8)
TRAVELING				
TRAVEL DEVICE		HYDRAULIC		
TRAVEL SPEED	km/h	0~3.0	0~3.0	0~3.0
GRADEABILITY %	(deg)	40(22) 40(22) 40(22		40(22)
CAPACITIES				
FUEL TANK	L	4.8	4.8	4.8
ENGINE OIL	ENGINE OIL L		1.3	1.3
WATER TANK L		32	35	35
HYDRAULIC OIL L		10	10	10

- ECO Starter: Prevents the cell motor from overrunning, prolong life of motor and battery.
- Liquid sprinkle system
- LED side light (H550KS)

KV15CS

▶ Dimensions

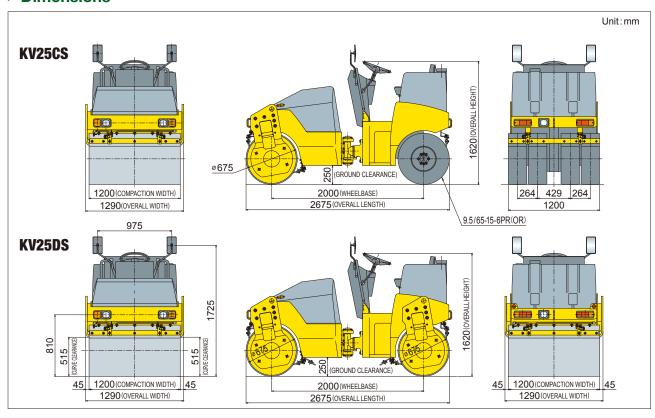


► Specifications

Model	KV15CS Combined Type	
CHASSIS MARK	KV15C	
WEIGHT		
SHIPPING WEIGHT kg	1,700	
OPERATING WEIGHT kg	1,800	
LOAD ON FRONT kg	1,010	
LOAD ON REAR kg	790	
ENGINE		
MANUFACTURER	KUBOTA D1305-K3A	
ТҮРЕ	3-CYLINDER VERTICAL WATER COOLING, WHIRL CHAMBER SYSTEM	
RATED OUTPUT kW/min ⁻¹ [PS/rpm]	18.2/2,400 [24.8/2,400]	
DISPLACEMENT L	1.261	
DRIVELINE		
TRANSMISSION	HYDROSTATIC TRANSMISSION	
REVERSE GEAR	VARIATION OF DISCHARGE by HYDRAULIC PUMP	
FINAL REDUCTION GEAR	DIRECT DRIVE	
EXCITATION		
POWER TRANSMISSION	HYDROSTATIC TYPE	
MOTION EXCITER	UNIAXIAL ECCENTRICITY	
MOUNTED POSITION	LOAD ON FRONT	

Model		KV15CS Combined Type	
PERFORMANCE			
CENTRIFUGAL FORCE kt	N[kg]	13.1 [1,340]	
FREQUENCY Hz[vpm]	55 [3,300]	
STATIC LINEAR LOAD	F	99.0 (10.1)	
N/cm(kg/cm)	R	— (—)	
DINAMIC LINEAR LOAD	F	230.5 (23.5)	
N/cm(kg/cm)	R	— (—)	
SPEED RANCE	km/h	0~10.0	
GRADEABILITY %	(deg)	20	
MIN. TURNING RADIUS	m	3.4	
BRAKE SYSTEM			
MAIN BRAKE		HYDROSTATIC BRAKE	
PARKING BRAKE		WET MULTIPLATE BRAKE (MECHANICAL)	
STERRING SYSTEM			
SYSTEM		ARTICULATE TYPE	
TYPE		FULL HYDRAULIC TYPE	
OTHERS			
SPRINKLER UNIT		ELECTRIC PRESSURE-FED TYPE (PRESSURE ATOMIZATION)	
LIQUID SPRAY SYSTEM		ELECTRIC PRESSURE-FED TYPE (PRESSURE ATOMIZATION)	
FUEL TANK	L	20	
SPRINKLER TANK L		100	
LIQUID TANK	L	9	
HYDRAULIC OIL TANK L		28	

- Hazard switch
- Sprinkler timer
- Mesh seat cover

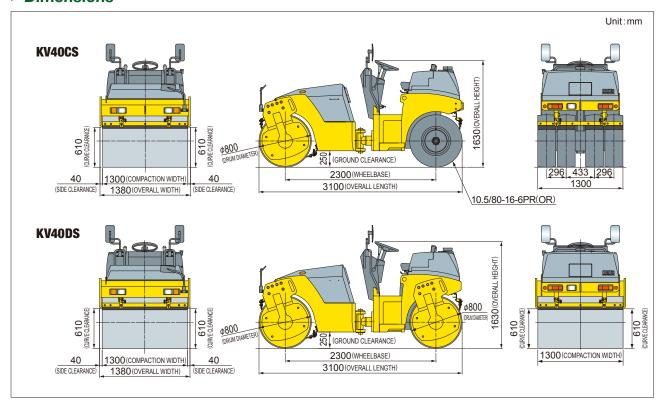


► Specifications

Model	KV25CS Combined Type	KV25DS Steel Drums		
CHASSIS MARK	KV25C	KV25D		
WEIGHT				
SHIPPING WEIGHT kg	2,430	2,730		
OPERATING WEIGHT kg	2,700	3,000		
LOAD ON FRONT kg	1,4	! 50		
LOAD ON REAR kg	1,250	1,550		
ENGINE				
MANUFACTURER	MITSUBISHI	S3L2-EDL2M		
ТҮРЕ	3-CYLINDER WATER COOLING, WHIRL CHAMBER SYSTEM			
RATED OUTPUT kW/min ⁻¹ [PS/rpm]	17.7/2,500 [24/2,500]			
DISPLACEMENT L	1.318			
DRIVELINE				
TRANSMISSION	HYDROSTATIC '	TRANSMISSION		
REVERSE GEAR	VARIATION OF DISCHARGE by HYDRAULIC PUMP			
FINAL REDUCTION GEAR	DIRECT DRIVE			
EXCITATION				
POWER TRANSMISSION	HYDROSTATIC TYPE			
MOTION EXCITER	UNIAXIAL ECCENTRICITY			
MOUNTED POSITION	LOAD ON FRONT FRONT/LOAD ON REA			

Model		KV25CS Combined Type	KV25DS Steel Drums	
PERFORMANCE				
CENTRIFUGAL FORCE kN[kg]		22.6[2,300]	20.6[2,100]×2	
FREQUENCY Hz[vpm]	58[3,	500]	
STATIC LINEAR LOAD	F	118.7(12.1)	118.7(12.1)	
N/cm (kg/cm)	R	-(-)	126.7(12.9)	
DINAMIC LINEAR LOAD	F	306.9(31.3)	290.3(29.6)	
N/cm (kg/cm)	R	-(-)	298.3(30.4)	
SPEED RANGE	km/h	0~1	12.0	
GRADEABILITY %	(deg)	38(21)	
MIN. TURNING RADIUS	m	4.	0	
BRAKE SYSTEM				
MAIN BRAKE		HYDROSTA	TIC BRAKE	
PARKING BRAKE		WET MULTIPLATE BRAKE (MECHANICAL)		
STEERING SYSTEM				
SYSTEM		ARTICULA	ATE TYPE	
TYPE		FULL HYDRAULIC TYPE		
OTHERS				
SPRINKLER UNIT		CENTRIFUGAL PUMP TYPE		
LIQUID SPRAY SYSTEM		TROCHOID PUMP —		
FUEL TANK L		40		
SPRINKLER TANK	L	27	70	
LIQUID TANK	L	10	_	
HYDRAULIC OIL TANK	L	3	0	

- Mesh seat cover
- Back-up sensor
- Cold climates preparation (Ass'y)

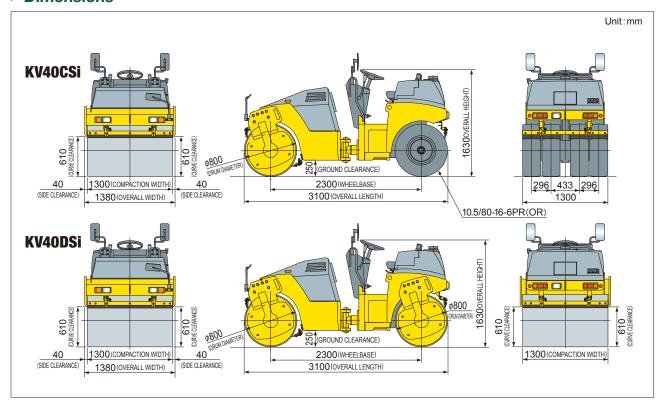


► Specifications

Model	KV40CS Combined Type	KV40DS Steel Drums	
CHASSIS MARK	KV40C-4 ***	KV40D-4***	
WEIGHT			
SHIPPING WEIGHT kg	3,270	3,670	
OPERATING WEIGHT kg	3,600	4,000	
LOAD ON FRONT kg	2,0	000	
LOAD ON REAR kg	1,600	2,000	
ENGINE			
MANUFACTURER	KUBOTA D	BOTA D1703-EDM	
ТҮРЕ	3-CYLINDER VERTICAL WATER COOLING, WHIRL CHAMBER SYSTEM		
RATED OUTPUT kW/min-1[PS/rpm]	21.2/2,300[28.8/2,300]	
DISPLACEMENT L	1.6	1.647	
DRIVELINE			
TRANSMISSION	HYDROSTATIC TRAN	NSMISSION/2 SPEED	
REVERSE GEAR	VARIATION OF DISCHARGE by HYDRAULIC PUMP		
FINAL REDUCTION GEAR	DIRECT DRIVE		
EXCITATION			
POWER TRANSMISSION	HYDROSTATIC TYPE		
MOTION EXCITER	UNIAXIAL ECCENTRICITY		
MOUNTED POSITION	LOAD ON FRONT FRONT/LOAD ON RE		

Model		KV40CS Combined Type	KV40DS Steel Drums		
PERFORMANCE	PERFORMANCE				
CENTRIFUGAL FORCE kn[kg]		24.5 [2,500]	24.5[2,500]×2		
FREQUENCY Hz	[vpm]	55 [3,300]	55[3,300]		
STATIC LINEAR LOAD	F	151(15.4)	151 (15.4)		
N/cm (kg/cm)	R	-(-)	151 (15.4)		
DINAMIC LINEAR LOAD	F	339.50	(34.6)		
N/cm (kg/cm)	R	-(-)	339.5(34.6)		
SPEED RANGE	km/h	LOW 0-9.0, HIGH 0-12.0	LOW 0-7.5, HIGH 0-10.0		
GRADEABILITY %	(deg)	40(22)		
MIN. TURNING RADIUS	m	4.	3		
BRAKE SYSTEM					
MAIN BRAKE		HYDROSTATIC BRAKE			
PARKING BRAKE		WET MULTIPLATE BRAKE (MECHANICAL)			
STEERING SYSTEM					
SYSTEM		ARTICULA	ATE TYPE		
TYPE		FULL HYDRAULIC TYPE			
OTHERS					
SPRINKLER UNIT		ELECTRIC PRESSURE-FED TYPE	PE (PRESSURE ATOMIZATION)		
LIQUID SPRAY SYSTEM		ELECTRIC PRESSURE-FED TYPE (PRESSURE ATOMIZATION)			
FUEL TANK L		50			
SPRINKLER TANK	L	31	10		
LIQUID TANK	L	10	_		
HYDRAULIC OIL TANK L		35			

- Mesh seat cover
- Back-up sensor
- Cold climates preparation (Piping)

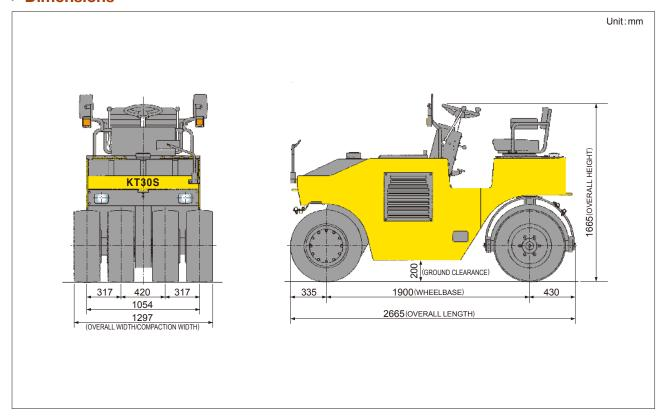


► Specifications

•			
Model		KV40CSi Combined Type	KV40DSi Steel Drums
CHASSIS MARK		KV40C-4***	KV40D-4***
WEIGHT			
SHIPPING WEIGHT	kg	3,270	3,670
OPERATING WEIGHT	kg	3,600	4,000
LOAD ON FRONT	kg	2,0	000
LOAD ON REAR	kg	1,600	2,000
ENGINE			
MANUFACTURER		KUBOTA	D1803-CR
ТҮРЕ		3-CYLINDER VERTICAL WATER COOLING WHIRL CHAMBER SYSTEM	
RATED OUTPUT kW/min-1[PS/r	pm]	25.0/2,400 [34.0/2,400]	
DISPLACEMENT	L	1.826	
MIN. TURNING RADIUS	m	4.	.3
DRIVELINE			
TRANSMISSION		HYDROSTATIC TRAN	ISMISSION/2 SPEED
REVERSE GEAR		VARIATION OF DISCHARGE by HYDRAULIC PUMP	
FINAL REDUCTION GEAR		DIRECT DRIVE	
EXCITATION			
POWER TRANSMISSION		HYDROSTATIC TYPE	
MOTION EXCITER		UNIAXIAL ECCENTRICITY	
MOUNTED POSITION		LOAD ON FRONT FRONT/LOAD ON RE	

Model		KV40CSi Combined Type	KV40DSi Steel Drums			
PERFORMANCE						
CENTRIFUGAL FORCE kn[kg]		26.1(2,665)	26.1×2(2,665)×2			
ECO mode		21.8(2,220)	21.8(2,220)×2			
FREQUENCY	Hz[vpm]	57.5(3,450)	57.5(3,450)×2			
ECO mode		52.5(3,150)	52.5(3,150)×2			
STATIC LINEAR LOAD F N/cm (kg/cm) R		151(15.4)	151 (15.4)			
		-(-)	151 (15.4)			
DINAMIC LINEAR LOAD F		351.9[35.9]				
N/cm (kg/cm)	R	-(-)	351.9[35.9]			
	Low km/h	0~9.0	0~7.5			
SPEED RANGE	Eco mode	0~8.5	0~7.0			
(F/R same)	High km/h	0~12.0	0~10.0			
	Eco mode	0~11.5	0~9.5			
GRADEABILITY	%(deg)	40(22)				
MIN. TURNING I	RADIUS m	4.3				
BRAKE SYST	EM					
MAIN BRAKE		HYDROSTATIC TYPE				
PARKING BRAKE		WET MULTIPLATE BRAKE (MECHANICAL)				
STEERING S	YSTEM					
SYSTEM		ARTICULATE TYPE				
TYPE		HYDRAULIC TYPE				
OTHERS						
SPRINKLER UNIT		ELECTRIC PRESSURE-FED TYPE (PRESSURE ATOMIZATION)				
LIQUID SPRAY SYSTEM		ELECTRIC PRESSURE-FED TYPE (PRESSURE ATOMIZATION)	_			
FUEL TANK L		45				
SPRINKLER TANK L		330				
LIQUID TANK L		10 —				
HYDRAULIC OIL TANK L		3	5			

- Mesh seat cover
- Back-up sensor
- Cold climates preparation (Piping)

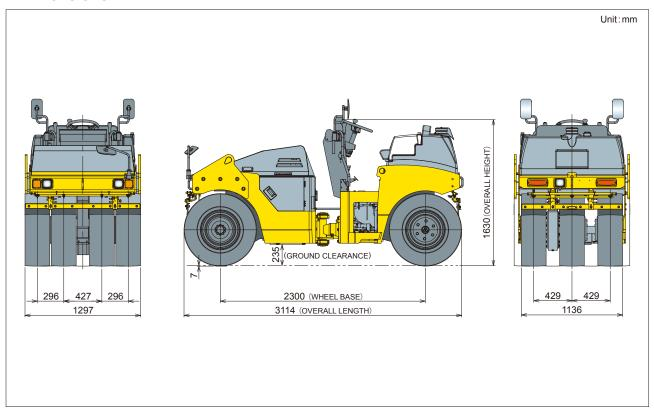


► Specifications

Mod	el	KT30S				
CHASSIS MARK		KT30- ****				
WEIGHT						
	TOTAL k	g 2,860				
SHIPPING WEIGHT	LOAD ON FRONT	g 1,640				
WEIGHT	LOAD ON REAR k	g 1,220				
0.000.000.000	TOTAL k	g 3,000				
OPERATING WEIGHT	LOAD ON FRONT	g 1,770				
WEIGHT	LOAD ON REAR k	g 1,230				
LOAD PER TIRE						
IN SHIPPING	LOAD ON FRONT K	g 410				
WEIGHT	LOAD ON REAR k	g 407				
IN OPERATING	LOAD ON FRONT K	g 442				
WEIGHT	LOAD ON REAR k	g 410				
DRIVE PERFORMANCE						
SPEED RANGE	First km/	h 0∼5.7				
(CONSTANT SPEED FOR FORWARD/BACKWARD)	Second km/	h 0~10.0				
MIN. TURNING RADIUS		m 3.9				
GRADEABILITY	%(deg	47(25)				
BRAKE SYSTEM						
MAIN BRAKE		HYDROSTATIC BRAKE/ WET MULTIPLATE BRAKE(MECHANICAL)				
PARKING BRAKE	WET MULT	WET MULTIPLATE BRAKE (MECHANICAL)				

Model	K13US				
ENGINE					
MANUFACTURER	MITSUBISHI S3L2-EDL2M				
ТҮРЕ	3-CYLINDER VERTICAL WATER COOLING WHIRL CHAMBER SYSTEM				
DISPLACEMENT L	1.318				
RATED OUTPUT kW/min-1[PS/rpm]	17.7/2500 [24/2500]				
TRANSMISSION SYSTEM					
TRANSMISSION	HYDROSTATIC TRANSMISSION				
GEAR	2-speed				
FINAL REDUCTION GEAR	PLANETARY GEAR TYPE				
TIRES					
TIRE SIZE	9.5/65-15-6PR(OR)				
NUMBER OF TIRES	4 FRONT TIRES × 3 REAR TIRES				
AIR PRESSURE kPa	325				
TIRE OVERLAP mm	105				
STEERING	FULL HYDRAULIC POWER STEERING				
SPRINKLER SYSTEM	ELECTRIC PRESSURE-FED TYPE (PRESSURE ATOMIZATION)				
LIQUID SPRAY SYSTEM	ELECTRIC PRESSURE-FED TYPE (PRESSURE ATOMIZATION)				
TANK CAPACITY					
FUEL TANK L	32				
SPRINKLER TANK L	140				
LIQUID TANK L	10				
HYDRAULIC OIL TANK L	31				

- Cold climates preparation Mesh seat cover
- Sprinkler timer



► Specifications

Model			KT40S	
CHASSIS MARK			KT40S-3****	
WEIGHT				
SHIPPING WEIGHT	No water	kg	3,240	
OPERATING WEIGHT	Full water	kg	3,570	
	Half water	kg	3,405	
	Ope weight (F water)	kg	F 1,945 / R 1,625	
WEIGHT DISTRIBUTION	Ope weight (1/2 water)	kg	F 1,940 / R 1,465	
	Ope weight (No water)	kg	F 1,935 / R 1,305	
TIRE WEIGHT (per one tire)				
	Ope weight (F water)	kg	F 486.3 / R 541.7	
	Ope weight (1/2 water) kg		F 485 / R 488.3	
	Ope weight (No water)	kg	F 486.8 / R 435	
PERFORMANC	E			
SPEED RANGE	Low kr	n/h	0-6.7	
SPEED NAMUE	High kr	n/h	0-10	
STATIC LINEAR LOAD N/cm (kgf/cm)		m)	-	
GRADEABILITY %(deg)		eg)	22	
MIN. TURNING RAD	IUS	m	4.7	
ENGINE				
MANUFACTURER			KUBOTA D1703-D1-K3A	
ТҮРЕ			3-CYLINDER VERTICAL WATER COOLING, WHIRL CHAMBER SYSTEM	
RATED OUTPUT	RATED OUTPUT kW/min ⁻¹		18.2/2,200	
DISPLACEMENT L		L	1.647	

Model	KT40S			
DRIVE LINE				
TRANSMISSION	HYDROSTATIC TRANSMISSION / 2 SPEED			
REVERSE GEAR	VARIATION OF DISCHARGE by HYDRAULIC PUMP			
FINAL REDUCTION GEAR	DIRECT DRIVE			
STEERING SYSTEM				
SYSTEM	ARTICULATE TYPE			
ТҮРЕ	FULL HYDRAULIC TYPE			
TIRES				
TIRE SIZE	10.5/80-16-6PR(OR) × 4			
NUMBER OF TIRES	4 FRONT TIRES × 3 REAR TIRES			
AIR PRESSURE kPa	400			
BRAKE SYSTEM				
MAIN BRAKE	HYDROSTATIC BRAKE			
PARKING BRAKE	WET MULTIPLATE BRAKE (MECHANICAL)			
OTHERS				
SPRINKLER UNIT	ELECTRIC PRESSURE-FED TYPE (PRESSURE ATOMIZATION)			
LIQUID SPRAY SYSTEM	ELECTRIC PRESSURE-FED TYPE (PRESSURE ATOMIZATION)			
FUEL TANK L	45			
SPRINKLER TANK L	330			
LIQUID TANK L	10			

- Mesh seat cover
- Back-up sensor



http://www.kanto-tk.co.jp

• For the purpose of performance improvement, the specification of this machine is subject to change without notice. • Colors of the body and other parts may appear different from the actual color due to the photographing and printing process. • Please read "Instruction Manual" thoroughly before using.

- In order to prevent malfunction or accident, please make sure to inspect the machine body periodically.
- The "Roller Special Education" must be taken to be the operator of this machine.

KANTO TEKKO CO., LTD

Head Office: 852-4 Shimo Katata, Koga-shi,

Ibaraki-ken, 306-0127, Japan

TEL:+81-280-77-0081 FAX:+81-280-77-0080

KANTO-TK



Please search "KANTO-TK" on internet. You can find our webpage instantly.

If you have any question...